

12th IEA Heat Pump Conference 2017



"Advanced round-tube, plate-fin (RTPF) heat-exchanger coils contribute to the high efficiency of heat pumps"

Nigel Cotton, International Copper Association Yoram Shabtay, Heat Transfer Technologies LLC



the micragroove_advantage

Content

- Overview / Historical trends
- Examples on how small diameter copper tube HX can:
 - Increase the system energy efficiency (COP)
 - Reduce the refrigerant charge
 - Lower HX cost and reduce HX size
- Applications
- Simulation and Design
- Construction and manufacturing
- Where to get more information









the microgroove, advantage

Overview



Smaller-diameter, inner-grooved copper tubes are used in a myriad of products. (Courtesy of Spirotech)

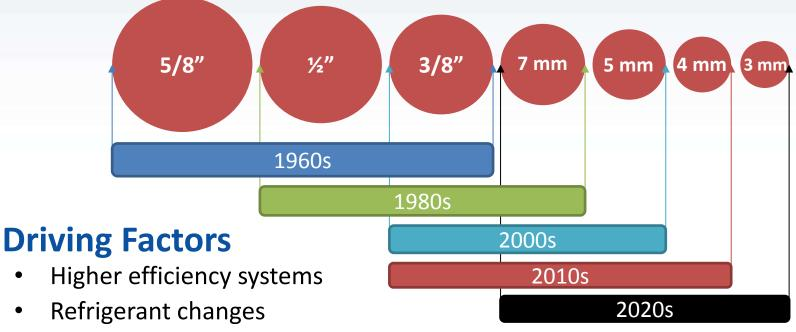


Overview

Areas of Change

- Pattern & Tube Geometry
 - Smaller Tube Diameter and **Denser Tube Patterns**
 - **Reduction in Tube Wall** Thickness

- Fin Design & Material •
 - Reduction in Fin Thickness
 - Alternate Fin Alloys



Material & Labor Costs •

•



Overview

Heat pump applications include:

- Refrigerant-to-air heat exchangers: Outdoor evaporators, indoor condensers, gas coolers, clothes dryers.
- Refrigerant to water heat exchangers: On demand hot water heat pumps, hydronic heating.





Examples:





Condenser coil 254 x 330mm 10" x 13"

CO₂ gas cooler 457 x 940mm 18" x 37"





International Copper Association Copper Alliance

Example: R290 condenser [19]

R290 Condenser	Unit	5 mm Tube	3/8" Tube	5/16" Tube
Capacity	BTUH	4715	4426	4477
Design Pressure	PSIA	250	250	250
Coil Size	in	10.5 X 13.25	10x13.25	10x13.25
Row		5	3	4
Fin Density	FPI	8	8	8
Tube Pattern	in	0.75 x 0.449	1.0 x 0.866	1.0x0.625
Tube Material		Cu	Cu	Cu
Tube OD	in	0.197	0.375	0.3125
Tube Wall	in	0.010	0.016	0.013
Tube Weight	Lbs.	2.05 (929g) (82% of 5/16)	2.77 (1256g)	2.50 (1133g)
Fin Material		AL	AL	AL
Fin Thickness	in	0.0075	0.0075	0.0075
Fin Weight	Lbs.	1.72 (780g) (97.7% of 5/16)	1.82 (825g)	1.76 (798g)
Total Internal Volume	Liter	0.55 (65.5% of 5/16)	0.90	0.84

the microgroove, advantage

Example: R744 gas cooler

CO2 Gas Cooler	Unit	5mm tube	5/16" tube	Ratio
Capacity	BTUH	43,000	43,000	
Design Pressure	PSIA	1,005	1,005	
Coil Size	in	18 x 37	18 x 37	
Row		4	4	
Fin Density	FPI	16	12.5	
Tube Pattern	in	0.75 x 0.449	1.0 x 0.625	
Tube Material		Cu	Cu	
Tube OD	in	0.197	0.3125	
Tube Wall	in	0.040	0.049	
Tube Weight	Lbs.	24.5 (11.1kg)	37.7 (17.1kg)	65%
Fin Material		AL	AL	
Fin Thickness	in	0.0039	0.0045	
Fin Weight	Lbs.	7.5 (3.4kg)	9.5 (4.3kg)	79%
Total Internal Volume	Liter	1.2	2.2	54.5%





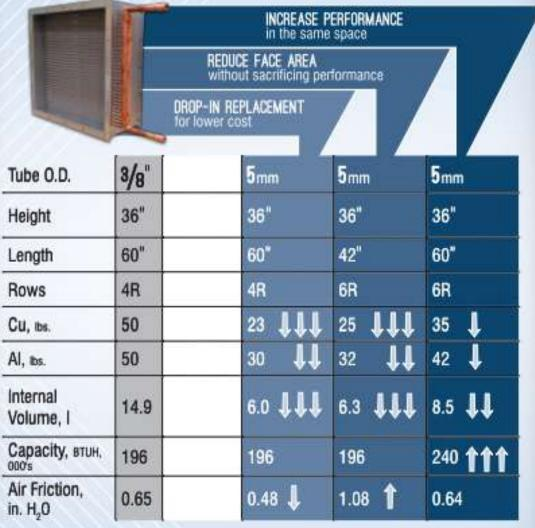
Cu

the micragroove. advantage

Example: Comparison

• For R32, R290 and R744 – Smaller diameter copper tube an advantage:

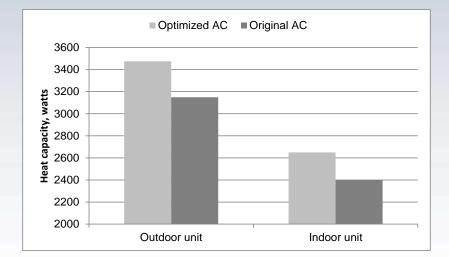
PERFORMANCE CHART



per

Example: R290 for mini-splits

- Compact HX design using 5mm tube in a 2,600W minisplit
- Refrigerant charge reduced 50% in indoor unit, 45% in outdoor unit, 36% overall
- Increased heat transfer coefficient leads to improved EER with the optimized small diameter copper tube HX design



	Original Design	Optimized Design
Refrigerant charge, gm	390	250
Cooling capacity, watts	2,600	2,537
EER, w/w	3.05	3.20
Heating capacity	2,757	2,786
COP, w/w	3.42	3.44
Indoor Unit Heat Capacity, watts	2,403	2,625
Outdoor Unit Heat Capacity, watts	3,183	3,430
Condensing temperature, °C	46.5	44.1
Evaporating temperature, °C	7.9	9.8

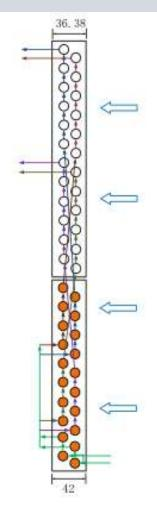
Source: W. Zheng, R. Weed, J. Hipchen, "Developing Low-Charge R290 Room Air Conditioners by Using Small Diameter Copper Tubes", pre-publication manuscript, Copper Development Association



Example: Kelon Mini-split HP

- SJTU simulated the operating performance of 12 Designs
- In Optimization Design 10, SJTU distributed Ф5mm and Ф7mm tubes on different blocks for the convenience of manufacture: the upper block contains 12 Ф7mm tubes and the lower block 10 Ф5mm tubes; the super-cooling section was separated to reduce pressure drop. The lower block shows in orange.

Parameter	Prototype	Design 10	Relative change
Capacity/W	3065.933	3072.003	0.2%
Pressure Drop/kPa	84.071	125.178	41.1
Temperature (outlet)/℃	4.338	4.665	7.5%
Enthalpy (outlet)/(kJ/kg)	425.499	425.879	0.1%
Super-heating Degree/°C	4.202	4.572	0.4
Heat Transfer Coefficient/(W/m ² • K)	4696.499	5832.793	24.2%

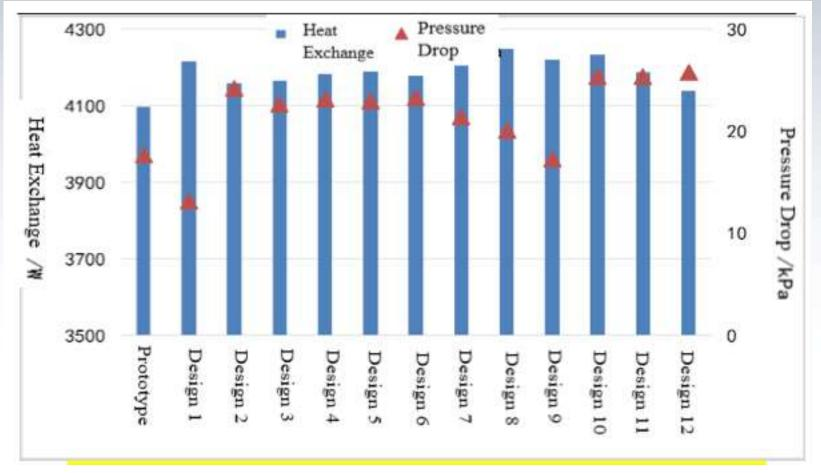


Design of Kelon Heat Exchanger with Varied Diameter Tubes

Submitted by: Prof. Guoliang Ding Institute of Refrigeration & Cryogenics Dept. of Power & Energy Engineering Shanghai Jiao Tong University Date: 2016-01-18:



Example: Kelon mini-split HP

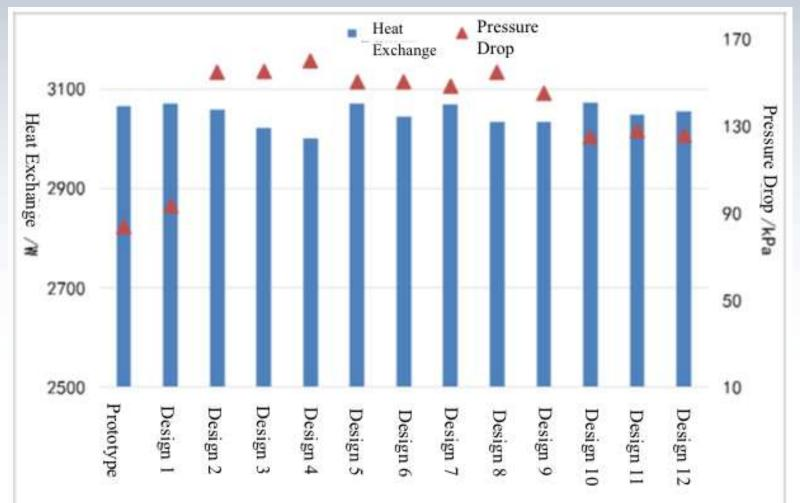


Optimization performance summary - Cooling

Design 11 is more suitable for I-type heat exchangers and performs better in cooling condition



Example: Kelon Mini-split HP



Optimization performance summary - Heating

Design 12 is more suitable for L-type heat exchangers and performs better in heating condition

the microgroove, advantage



Example Kelon mini-split HP



Evaporator made from 5 mm copper. Courtesy Kelon.



International Copper Association Copper Altance

the micragroove, advantage

Example: Window AC condenser

- Improve system performance
- Reduce cost
- Reduce refrigerant charge
- Slit and louver fin designs considered, working with a manufacturing partner





FRIEDRICH

Design	Tube material [kg]	Fin material [kg]	Material Reduction [%]	Simulated <u>Cond</u> . Charge Reduction [%]	Simulated (Measured) COP	COP Improvement [%]
Baseline	1.8	3.2	-	-	2.60 (2.86)	-
Louver fin 17 FPI 4 row	1.5	1.7	37%	21%	2.77 (2.97)	6.5% (4.1%)

Experiment: Louver fin coil achieves 10% *system* charge reduction and 4% COP increase while reducing HX cost by approximately 37%



Air Source Heat Pump Water Heater

Tube Diameter (mm) 9.52 7	# of turns 39 39	Tube weight (kg) 9.06 3.33	Heating time (minutes) 155 167	The enamel water tank
5	39	1.89	179	
5	60	2.6	165	
5	80	3.28	152	
For tube s	pacing of 1	0mm, 5mm	and 80	Wrap-around copper pipe

turns provides similar heating time to 9.52mm with only **36%** weight.



International Copper Association Copper Alliance




Heat exchanger with 5-mm copper tubes for clothesdrying heat pumps. (Image Courtesy of Spirotech)





Condenser with 5-mm copper tubes for split AC . (Courtesy of Spirotech.)





Outdoor coil for heat pump with 7 mm copper tubes. (Courtesy of Lordan)



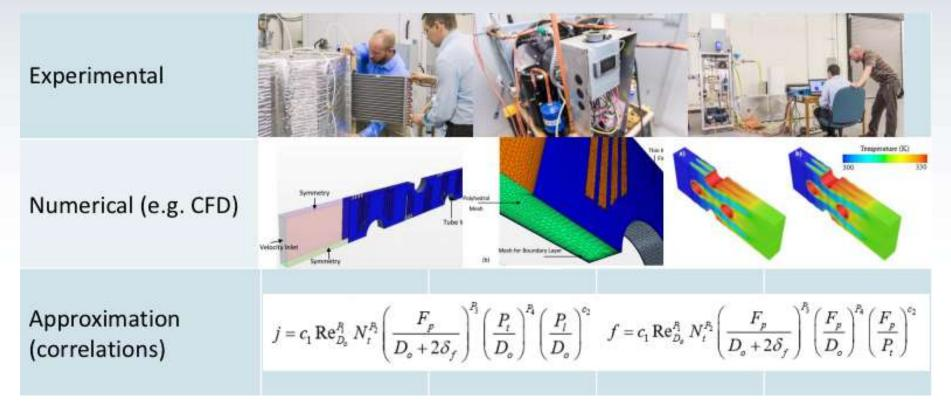


Coil made from 5 mm copper tubes as designed for use in a R744 gas cooler. Courtesy Spirotech.



Association

Three methods to design heat exchangers:



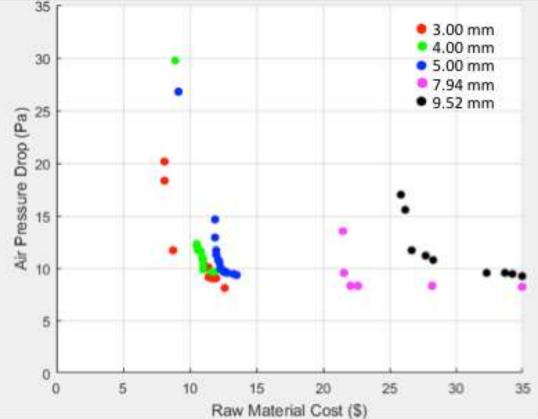
Optimized Thermal S Y S T E M S



International Copper Association Copper Atlance

the micragroove, advantage

- Simulation software gives user the option to choose a tube diameter, inner groove tube geometry, fin design and refrigerant type
- Optimizes entire system of compressor, evaporator, and condenser with a cost analysis
- Simulates all key technical parameters needed to optimize the performance and cost of small diameter copper tube heat exchangers and total system

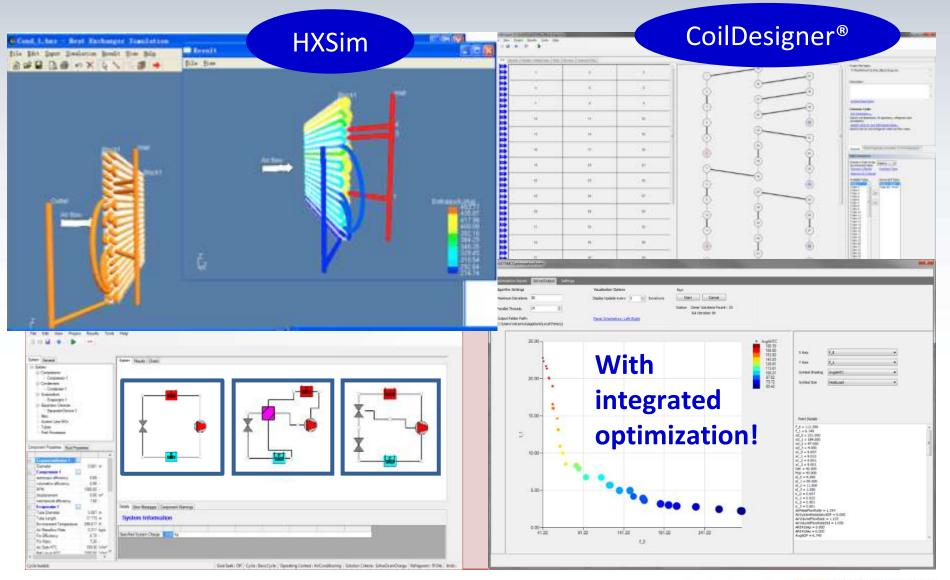




Coil designs can be optimized using the following software platforms:

- CoilDesigner[®] developed at the Center for Environmental Energy Engineering (CEEE) at the University of Maryland and available for use through Optimized Thermal Systems (OTS)
- HEXSIM developed in China through consortium with tube manufacturers, universities and OEMs.
- Internally developed software programs from various coil makers and OEMs.





the microgroove, advantage

Optimized Thermal S Y S T E M S

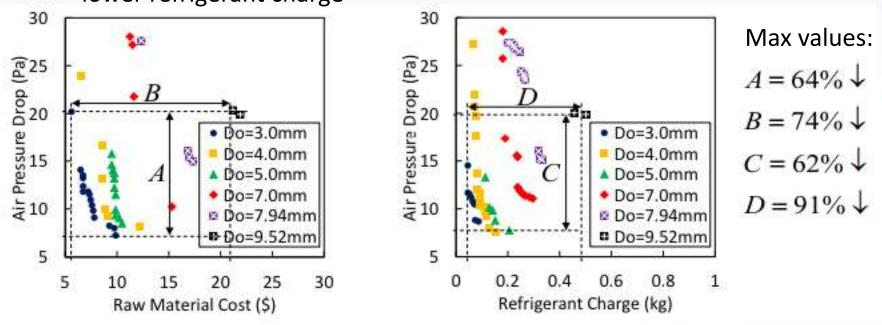


Computer Simulation-Example

Identify optimal drop-in replacement condenser for 1-Ton split AC:

- Constraints:
 - Equivalent performance to baseline
- Objectives:
 - Minimize airside pressure drop,
 - lower material consumption and
 - lower refrigerant charge





ASHRAE 20012 "Comparative Study of Optimized Small Diameter Tube-Fin Heat Exchangers Vs. Traditional, Larger Diameter Tube-Fin Heat Exchanger Designs" Dennis Nasuta, Shekhar Sarpotdar, PhD. Cara Martin Optimized Thermal S Y S T E M S

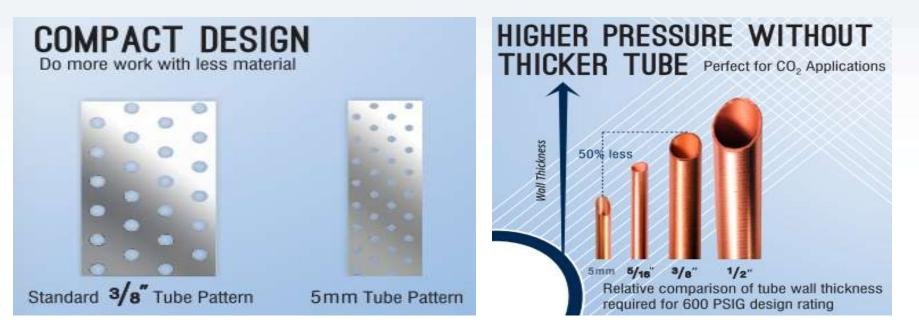


the microgroove, advantage

RTPF-HX DESIGN

• Higher pressure capable, Lower refrigerant charge, Compact design

 High-strength copper alloy (CuFe2P) available for even higher pressure



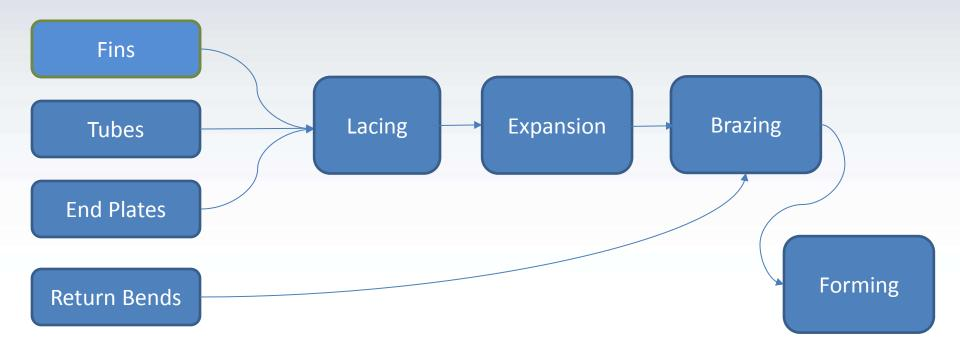




International Copper Association

the micragroove, advantage

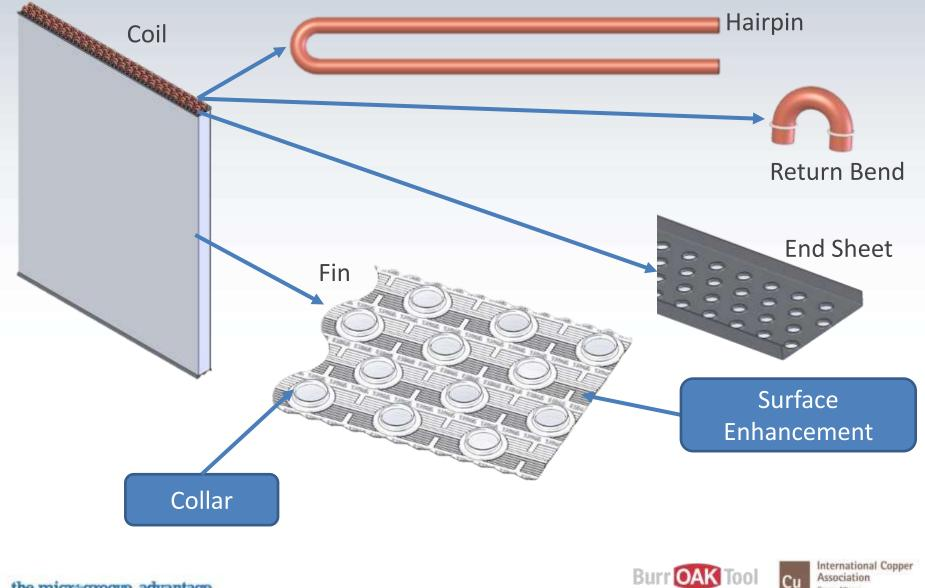
RTPF-HX Construction





the microgroove advantage

RTPF-HX Construction



Copper Alliance

the microgroove, advantage

RTPF-HX Construction

The Effects of Using Small Diameter Tubes:

- Higher hoop strength
 - Withstand higher operating pressures
- Reduced wall thickness
 - Reduce material consumption cost savings!
- Greater fin complexity
 - Both design and density

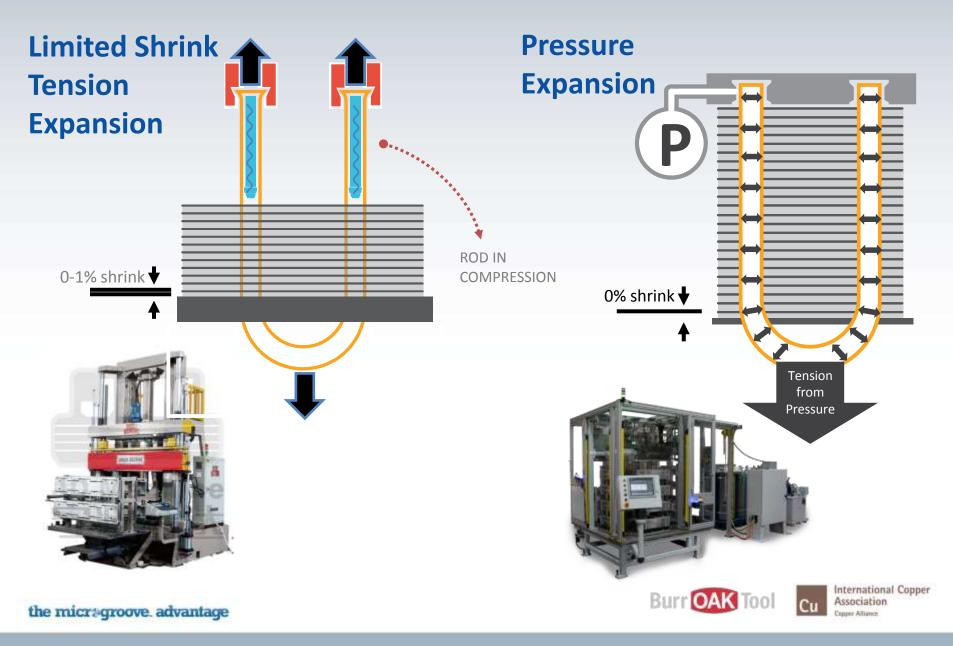




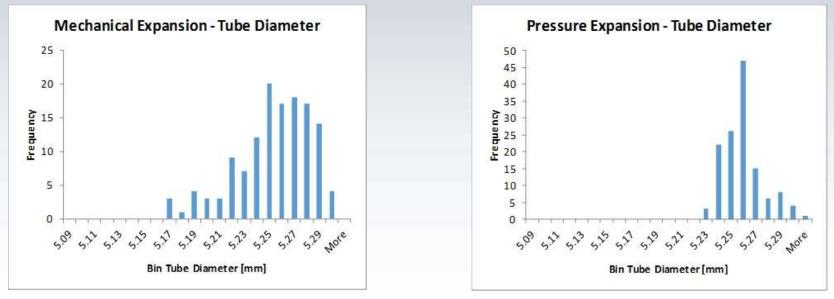




RTPF-HX Manufacturing



RTPF-HX Manufacturing



S.D. = 0.029 mm

S.D. = 0.016 mm

The pressure expansion resulted in:

- No damage to internal enhancements
- Improved contact between tube and fin

A new white paper is now available from Burr Oak addressing the issue of safety [3]

the micragroove, advantage



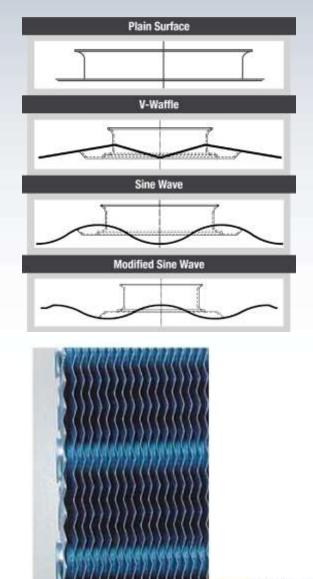


Drainage

A major advantage of RTPF coils is ease of cleaning and good condensate drainage.

Plate fins are vertically oriented : Water drains top to the bottom .Tubes penetrate the sheets at right angles: Water easily flows around them.Wavy Fins are plate fin with no holes: Drain better

Wavy Fins are suitable for: Outdoor evaporators subject to frosting Refrigeration equipment



International Copper Association

Educational

OTS-ICA Educational Outreach Program:

-Three Webinars
(Archived on MicroGrooveTech YouTube
Channel)
-Coil Samples for participants
-Trial version of CoilDesigner for participants

-HXSim software available

the micragroove_advantage



Optimized Thermal Systems, Inc. (OTS) and the International Copper Ltd. (ICA) have developed an educational program to broaden the ex students, academics and professionals to the concept of tube-fin hea using small diameter MicrogrooveTM tubes.

MicroGroove tube heat exchangers are one key to reducing environm and lowering overall costs while increasing the energy efficiency of H systems. Use of smaller tube diameters can reduce refrigerant chargo operation at the pressures and charges associated with natural, flam GWP refrigerants. This technology also enables compact designs with consumption and better thermal performance.

www.microgroove.net/ots-ica-educational-outreach



Thank You!

the micr@groove_advantage

Contact Us

1

Subscribe

News Releases

Small Tube Copper Is Economical and Eco-Friendly

It packs all the advantages of copper into more compact, more efficient heat exchanger coils, reducing the cost of high efficiency air conditioners and refrigerators.

Using proven, cost effective copper fabrication processes and familiar assembly techniques, suppliers and manufacturers are already producing new commercial and residential air conditioning and refrigeration products based on small diameter MicroGroove copper tubing.

Please see "Overview" and "Technical Materials" to learn more about

- Cost-effective fabrication and assembly
- Smaller size, less weight and lower material costs
- Higher heat transfer coefficients
- Well suited for new refrigerants
- Uses less refrigerant
- Overall reduction in system cost

www.microgroove.net



Overview

Technical Materials

Subscribe



the micragroove, advantage